Type CBW28 Thermal Circuit Breaker Fuseholder Type – Push to Reset



www.optifuse.com

(619) 593-5050

Specifications:

Fuseholder Type Circuit Breaker – Push to Reset Voltage: 125/250 VAC, 50/60 Hz. and 32 VDC

Amperage: 250mA, 500mA, 750mA, 1A, 1.25A, 1.5A, 1.75A, 2A, 2.25A, 2.5A, 3A, 3.5A, 4A, 5A, 6A, 7A,

8A, 9A, 10A, 11A, 12A, 13A, 15A, 16A

Dielectric Strength: Over 1500 volts RMS

Interrupt Capacity: 1000A @ 250 VAC, 50/60Hz. and 200A @ 32 VDC

Insulation Resistance: $100M \Omega$

Terminals: 0.250" [6.35mm] quick connect – Nickel plated brass.

Panel Thickness: 0.8 - 2.1 mm (0.031 - 0.083 inches)

Mounting: Snap-In Front Panel Mount (See Recommended Cut Out)

Agency Standards and Listings:

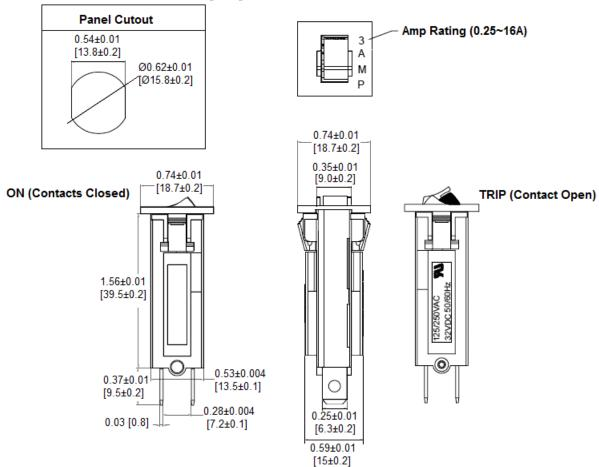
UL Recognized 0.25A-16A 125/250 VAC / 32VDC

VDE 2A-15A 125/250 VAC





Mechanical Dimensions: Inches [mm]



Note: All specifications subject to change without notice.

Rev D 05/2012 - Page: 1/2 Code K01-01H

Type CBW28 Thermal Circuit Breaker Fuseholder Type – Push to Reset



www.optifuse.com

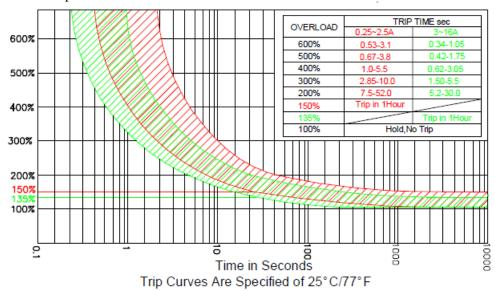
(619) 593-5050

Calibration:

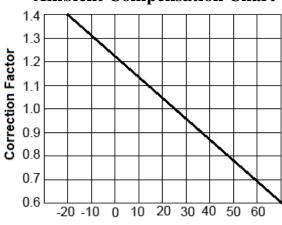
Electrical Data @ 25°C

Continuously Carried at 100% of Rated Current 0.25A-2.5A: May Trip between 101% to 149% 3.0A-16A: May Trip between 101% to 134%

0.25A-2.5A: Must Trip at 150% of Rated Current within 1 Hour 3.0A-16A: Must Trip at 135% of Rated Current within 1 Hour



Ambient Compensation Chart



Ambient Temperature in °C

Ambient Temperature Correction Factor:

The time/current characteristic curve depends on the ambient temperature prevailing. In order to eliminate nuisance tripping. Please multiply the current breaker current ratings by the derating factor shown above.

Warning:

-Operation beyond the specified maximum ratings or improper use may result in damage and possible electrical arcing and/or flame.



-Device are intended for occasional overcurrent protection. Application for repeated overcurrent condition and/or prolonged trip are not anticipated.

-Avoid contact of device with chemical solvent. Prolonged contact will damage the device performance.

Note: All specifications subject to change without notice.

Rev D 05/2012 - Page: 2/2 Code K01-01H